

ONLY LINDNER CLIENTS CAN TRULY SAY:

THAT'S HOW DEFINED PARTICLE SIZE WORKS.



1. HYDRAULIC MAINTENANCE DOOR

Remove non-shreddables quickly and cleanly with the maintenance door at position 2.

100% safe operation with the mechanical safety lock and the pusher's special parking position.

Enjoy comfortable maintenance access to the cutting chamber with the maintenance door at position 3.



Efficient, stable and gearless belt drive.

Low maintenance with simple, tried-and-tested design.

Readily available and easily exchangeable standard parts.




3. TORQUE-LIMITING SAFETY CLUTCH

Perfect drive protection thanks to the drive unit's lightning-speed disengagement.

Fully adjustable to your materials.

Secure power down with our proven sensors.



PRECISION THAT'S A CUT ABOVE THE REST.

The Lindner Komet sets new standards in single-shaft shredding. Whether you are processing municipal or bulky refuse, industrial or commercial waste, textiles, waste paper or other materials – the Komet ensures smooth processes 24/7 thanks to its robust design, high-precision tools and smart features. Benefit from its first-rate particle quality and superb efficiency.

4. INTERNAL PUSHER

Continuous shredding due to smooth feeding.

Easy feeding with a completely internal construction.

Maintenance-free thanks to the absence of guide elements.



5. HIGH-PRECISION SHEAR CUTTING SYSTEM

High output guaranteed with signature cutter geometry.

Consistent particle size – cutting gap fully adjustable even during operation.

Parts storage made easy thanks to identical cutters, counter knives and scrapers

Maximum service life ensured by four-fold usable, quick-change cutters.



6. PLUG & GO SCREEN UNIT


Flexible output sizes made possible with quick-change screen units in different hole sizes

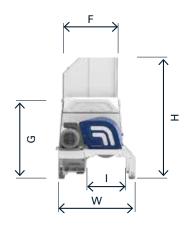
Easy access for maintenance and fitting thanks to the swivel-mounted, hydraulically operated design.

Extremely safe operation with the electromagnetically locked screen access point, preventing access to the cutting chamber while the machine is in operation.



TECHNICAL DATA







Hydraulic door for maintenance and removal of foreign objects

- Operating position
 Position for removal of foreign objects
 Position for maintenance

		KOMET 1800	KOMET 2200	KOMET 2800
DIMENSIONS*				
Measure (LxWxH)	mm	4924 x 2925 x 3111	5755 x 2925 x 3111	6445 x 2925 x 3111
Hopper opening (DxF)	mm	1790 x 2030	2135 x 2030	2825 x 2030
Capacity	m³	3.3	4	5.3
Outlet width (I)	mm	960	960	960
Weight	kg	18500	22500	26000
CUTTING UNIT*				
Length	mm	1770	2115	2805
Speed	min ⁻¹	355	355	355
Standard tool		blade knives	blade knives	blade knives
		172R	172R	172R
Number of knives	pcs.	50	60	80
Screens		hexagonal/round	hexagonal/round	hexagonal/round
Number of screens	pcs.	5	6	8
Final output	mm	10–100	10–100	10–100
DRIVE UNIT*				
Туре		1-step belt drive	1-step belt drive	1-step belt drive
Motor	kW	1 x 200	2 x 132	2 x 160
Power control		frequency converter	frequency converter	frequency converter

^{*}The stated values refer to standard machine versions with a standard hopper and raised feet. The right to make technical changes is reserved.



Atex-explosion protection



Bus connection to the



Fire extinguishing system with spark detection



Cutting system cooling